Canaccord Genuity Financial Technology Dashboard

February 2024 Update



Canaccord Genuity



Canaccord Genuity

CG Credentials



Global Team in Fintech and Vertical Software

Edin Trto

Technology

New York



Sanjay Chadda Managing Director, Co-Head of U.S. & Co-Head of Co-Head Technology Technology Investment Banking New York Boston schadda@cgf.com apojani@cgf.com +212.842.6022 +617.788.1635



Managing Director, Managing Director, Technology Investment Banking Investment Banking New York

etrto@cgf.com jpartenza@cgf.com +646.425.1133 +404.324.3370

Geoff Rhizor Managing Director, Managing Director, Technology Investment Banking Investment Banking

> San Francisco grhizor@cgf.com +415.229.0650



Mike Lauzon Managing Director, Head of Investment Banking - Canada, Investment Banking Toronto, Canada

London, UK mlauzon@caf.com +416.869.7238

Simon Bridges Sunil Duggal Managing Director, Head of European Investment Banking Group

London, UK sbridges@cqf.com sduggal@cgf.com +44 20.7523.4606 +44 20 7523 4588

Managing Director, Vice Chairman, Financial Institutions Technology

Tel Aviv, Israel sfamilia@cgf.com +44 20 7523 4611

Shachar Familia Jeremy Dunlop

Sydney, AUS jddunlop@cgf.com +61292632727

Investment Banking

Co-Head AUS

Broad Experience with Leading Fintech, Digital Assets and Vertical Software Landscape

Investment Banking











3



Global Independent Investment Bank

Canaccord Genuity is among a select few firms with scale, global distribution, capital, and stability

Key Takeaways

- 100% of investment banking efforts focused on driving value for growth companies
- 100% of research focused on growth stories
- 100% of distribution focused on growth investors
- Acquisitions of leading M&A boutiques, Results International Group (2022), Sawaya Partners (2021) and tech, media, marketing, and info services-focused Petsky Prunier (2019), have bolstered industry coverage and advisory services

Key Stats

- +2,800 employees, publicly traded on TSX with annual revenue of $1.5B^{(1)}$
- Full integrated global distribution focused on growth investors across all major money centers
- Operations in the US, Canada, UK, Europe, Asia, and Australia
- Capabilities to list companies on 10 stock exchanges worldwide
- Committed to further development in key markets and sectors, successfully acquired and integrated more than a dozen complementary businesses

Equity Research

core sectors

• +80 research professionals

+860 companies covered

Broad industry coverage across

Quest[®] – online valuation tool with

95% global market cap coverage

Investment Banking

- +230 investment bankers globally
- +125 bankers in the US across four practices:
 - Technology, Media, Marketing, and Information Services (TMMIS)
 - > Healthcare
 - Industrial & Sustainability
 - > Consumer
- > +70 bankers in the UK

Global Presence



Sales and Trading

- Equities and Fixed Income
- +150 sales and trading professionals
- +15 fixed income professionals
- +3,000 institutions covered
- Market making
 - +2,500 companies
 - 10 exchanges

Wealth Management

- \$96.2B in client assets¹
- Nearly 500 investment advisors globally
- Wealth management offices across Canada, UK, Guernsey, Isle of Man, Jersey, and Australia
- On and offshore client services




(1) Fiscal year ended March 31, 2023
 Note: All figures in CAD unless otherwise stated.

CG is Ranked #1 For US Middle-Market TMT Advisory⁽¹⁾

1Canaccord Genuity461Canaccord Genuity2Lincoln International222Houlihan Lokey3Raymond James173William Blair4Houlihan Lokey163Lincoln International5William Blair155Raymond James6AGC116Goldman Sachs7Jefferies107Jefferies	174
3Raymond James173William Blair4Houlihan Lokey163Lincoln International5William Blair155Raymond James6AGC116Goldman Sachs	
4Houlihan Lokey163Lincoln International5William Blair155Raymond James6AGC116Goldman Sachs	95
5William Blair155Raymond James6AGC116Goldman Sachs	82
6 AGC 11 6 Goldman Sachs	82
	79
7 Jefferies 10 7 Jefferies	70
	58
7 Moelis 10 8 Baird	53
9 Evercore 9 9 Evercore	51
9 Piper Sandler 9 10 Lazard	45
9 Stifel 9 10 Stifel	45
12 Lazard 8 12 Morgan Stanley	40

Recent Deal Activity



Source: PitchBook as of 12/31/2023;

5

 Transaction totals represent completed U.S. M&A/Control Transactions, All Buyout Types, and Growth/Expansion transactions <\$500M in the Technology, Media & Telecommunications segment as classified by PitchBook



Leading Global Underwriter Since 2022

CG finished December as the leading global underwriter and a top global bookrunner since 2022

- Leveraging our global capabilities, CG ranks as the leading global underwriter and one of the top global bookrunners since 2022
- Underwriter on 652 total financings; Bookrunner on 517
- Transactions across US, Canada, Australia, & UK platforms

Select CG Financings

😡 Dye & Durham	💿 HIVE	vividseats	
C\$125,840,000	\$29,000,000	\$153,237,000	€300,000,000
Follow-On	Private Placement	Follow-On	Follow-On
Sole Bookrunner	Co-Lead and Joint Bookrunner	Co-Manager	Joint Bookrunner
January 2024	December 2023	December 2023	November 2023
klaviyo"	CAB PAYMENTS	HIVE	MicroStrategy
\$576,000,000		\$90,000,000	\$750,000,000
IPO	Joint Broker	ATM Offering	ATM Offering
Co-Manager		Lead Agent	Co-Manager
September 2023	September 2023	August 2023	August 2023
•## Cipher Mining	v ividseats	MicroStrategy	Blue
\$250,000,000	\$128,000,000	\$625,000,000	\$30,000,000
ATM Offering	Follow-On	ATM Offering	Debt Advisory
Co-Manager	Co-Manager	Co-Manager	
August 2023	May 2023	May 2023	March 2023

Global	Bank	Total	Bookrun	Total
Rank	built	Deals	Deals	Proceeds
				(\$M)
1	Canaccord Genuity	652	517	24,801.0
2	JPMorgan	568	553	284,833.1
3	Goldman Sachs	530	514	305,358.8
4	BofA Securities	489	464	287,508.4
5	Morgan Stanley	484	466	258,424.3
6	Citi	389	377	246,992.7
7	UBS	359	345	147,801.4
9	Jefferies	279	277	81,716.8
10	Barclays	259	246	142,127.5
11	Stifel	257	166	60,944.9
12	HC Wainwright	251	193	8,741.8
13	RBC Capital Markets	250	200	93,531.2
15	Raymond James & Associates	226	109	36,407.9
16	BMO Capital Markets	222	137	61,743.1
24	Maxim Group	161	141	4,321.2
26	Wells Fargo	145	129	86,024.6
32	Deutsche Bank	133	122	98,057.1
36	AGP/Alliance Global Partners	124	116	2,987.8
38	Piper Sandler	121	101	29,668.5
42	Leerink Partners	109	104	24,942.6
44	Cantor Fitzgerald	107	83	13,745.7
48	Truist Financial	96	81	42,045.1
50	Evercore	91	90	36,904.6
50	Roth Capital Partners	91	54	8,754.6
54	EF Hutton	89	86	3,415.5
62	BTIG	78	25	26,372.2

Global League Table (US-Focused Banks)



Leading Voice for Fintech Investors

Canaccord Genuity covers premium growth stories across the Fintech landscape

Joseph Vafi Senior Analyst

San Francisco, CA



7

- 20+ years of experience as a senior equity analyst including positions on both the buy- and sell-sides.
- Formerly equity research franchise head at Loop Capital Markets, Jefferies & Company, and Robertson Stephens
- One of longest tenured sell-side analysts focused on the greater technology-enabled services sector.
- Frequent participant and speaker at industry events



Leading Industry Coverage








Recent Tech M&A Advisory Transactions





Selected Fintech & Financial Vertical Transactions

Strong momentum in financing and M&A advisory





Senior Technology, Media, Marketing, and Information Services (TMMIS) Team

US Team								Additional Practice Heads
JeffBarlow CEO, Canaccord Genuity Ll <i>Boston</i>		Sanjay Chadda Managing Director, Co-Head of US & Te <i>New York</i> <i>All Areas of TMMIS</i>	ech Banking	Jen Pardi Managing Director, Global Head of ECM & Co-Head of US Securit Boston	Ma Co	ndrew Pojani anaging Director, Head of US Tech Banking <i>iston</i>		Dan Coyne Managing Director, Co-Head of US Investment Banking Global Head of Sustainability IB <i>Boston</i>
Lisa McClure Byrnes Managing Director Boston Software; Utillty-Focused, Restaurant, Retail Tech Trevor Martin Managing Director Boston Application Software, GRC, and LegalTech	Nick Clemens Managing Director <i>Charlotte</i> <i>Human Capital Manag</i> <i>Outsourced Business</i> J.P. Michaud Managing Director <i>Charlotte</i> <i>Digital Transformatic</i> (<i>IT Consulting, Softw.</i> <i>Development, BPO, I</i>	Mana New Jerrices Med Services Jaso Man New on Services Fin Trans	ia, Marketing, and Info ices nPartenza aging Director York iech, Internet, Software	Matthew Kratter Managing Director New York Tech, Services, and Content within Ad/Mktg, Media, Retail and E-Commerce. Michael Petsky Managing Director New York Marketing Services, MarTech, Data, Media, E-Commerce	Anil Kuruganti Managing Director <i>New York</i> <i>E-commerce-relate</i> <i>Services, All Areas of</i> Jake Rapp, CFA Managing Director <i>Chicago</i> <i>Human Capital Mana</i> <i>Outsourced Busines</i>	fTMMIS (IT Consulting, Software Development, BPO, Dig Geoff Rhizor Managing Director San Francisco agement and Niche Vertical Software	e nitalAgency)	Fuad Sawaya Managing Director, Vice Chairman Global Head of Consumer IB <i>New York</i> JeffKuhr Managing Director, Co-Head of US Consumer IB <i>New York</i>
Seth Rosenfield Managing Director New York Data and Info Services, B2B Media, Digital Marketing Kevin Lynch Director	Lexia Schwartz Managing Director New York MarTech, Tech-Enab Intelligence, All Areas Isaac Porter Director	New of TMMIS Wes Direc	aging Director York iech, All Areas of TMMIS lev Rossiter ctor	Automation Peter Sullivan Director	Christopher Heast Director New York Customer Acquisitio Performance Market Rohan Sura Director	Director New York On and All Areas of TMMIS	C.	Slava Leykind Managing Director, Co-Head of US Consumer IB <i>New York</i> Tom O'Connor Managing Director,
<i>New York All Areas of TMMIS</i> Global Team Europe	Boston Software	Bost	ware		New York Digital Transformati Israel	Financial Sponsors and M&A		Co-Head of US Healthcare IB New York
Head of European Head	angley of Tech & Healthcare ory, Europe on	Dylan Kearns Managing Director <i>London</i>	James Kesner Managing Director London	Mike Lauzon Managing Director, Head of IB Canada <i>Toronto</i>	Shachar Familia Vice Chairman <i>Tel Aviv</i>	Isaiah Knouff Managing Director, Co-Head of Financial Sponsors Coverage <i>Nashville</i>	Amy LaBan Managing D Co-Head o Financial Sp <i>Chicago</i>	Director, Managing Director, f Head of US M&A ponsors Coverage San Francisco
Richard LatnerChrisManaging DirectorManagingLondonLondon	ging Director	David Sanders Managing Director <i>London</i>	Mark Williams Managing Director London	Myles Hiscock Managing Director, Head of Canadian Tech IB <i>Toronto</i>		Bryan Cummings Managing Director, US Financial Sponsors Coverage <i>New York</i>	Robert (Ter Managing E US Financia <i>New York</i>	





Canaccord Genuity

Fintech Market Update



Fintech Summary



Fintech sub-sectors saw appreciation in line with the indices, with a few exceptions



M&A in the fintech sector continued to moderate, with pockets of elevated activity

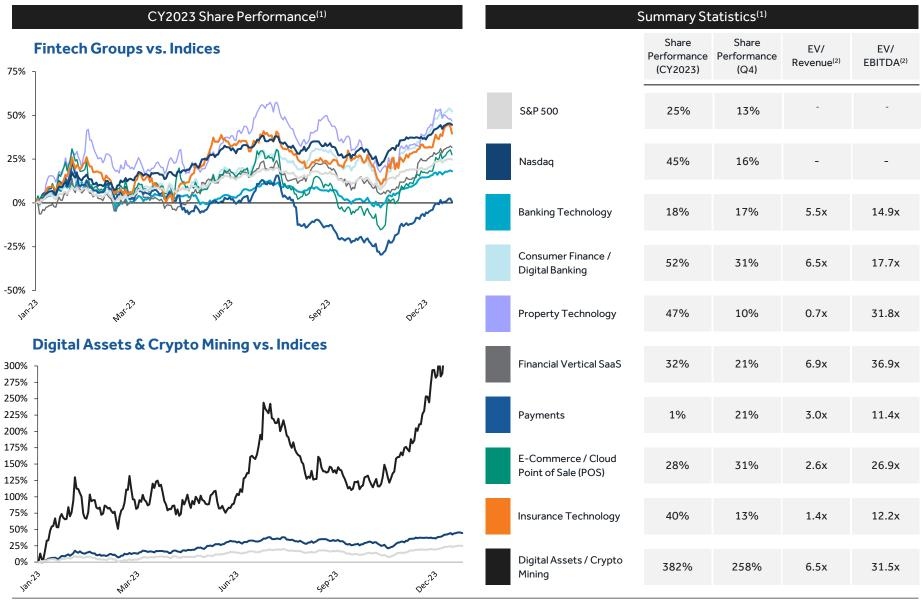
Private capital raised returned to 2018-2020 levels (\$45-50 billion/year)

IPO market remained dormant in 2023 with a number of issuers contemplating 2024

Market tone is more positive, but volatility expected to persist into 1H'24



Fintech Sector Summary – Performance & Valuations (12/29/2023)



Source: S&P Capital IQ and PitchBook as of 12/29/2023;
 Peer Group Share Performance is Market Cap Weighted
 Valuation multiples are using 2023E figures

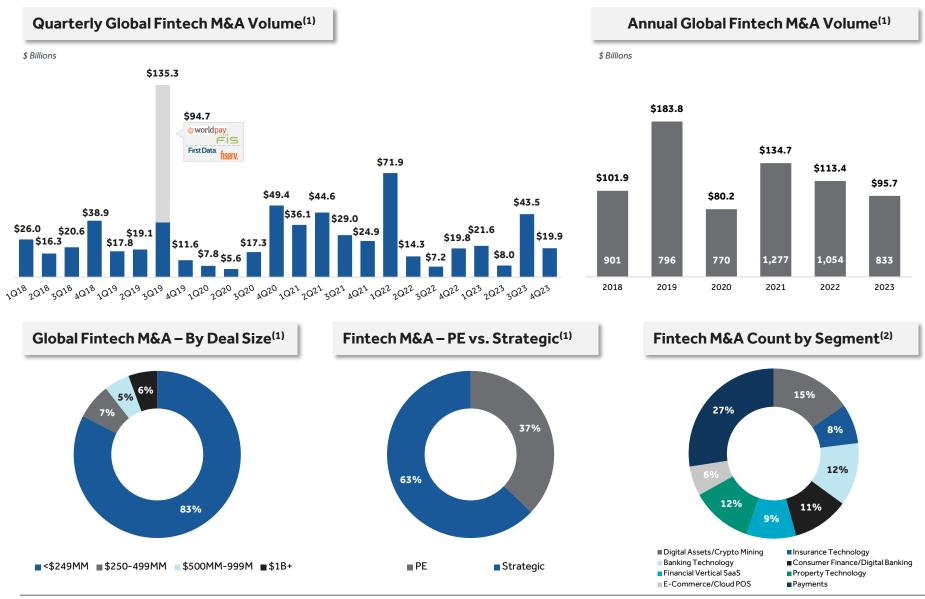
13

Past performance is not a guarantee of future results.

Index returns are unmanaged, and do not include the deduction of fees or other expenses.

cg/

Fintech M&A Overview



 Source: PitchBook as of 12/31/2023, M&A Fintech transactions include all M&A, LBO and Growth Equity transactions as classified by PitchBook

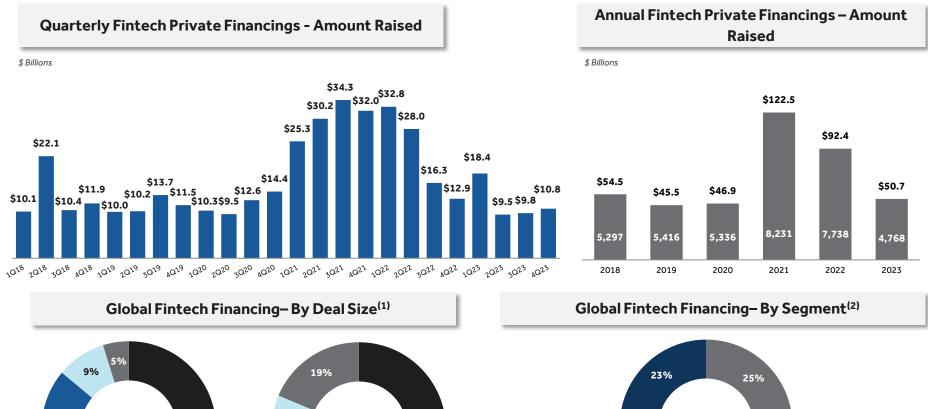


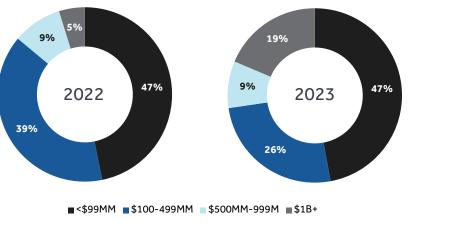
Largest Fintech Transactions: M&A Activity

Date	Target	Segment	Acquirer	EV (\$M)	Date	Target	Segment	Acquirer	EV (\$M)
Dec-23	PAGERO	Payments		\$555	Oct-23	BROADWAY	Banking Technology	Bloomberg	\$450
Nov-23	Avantax [®]	Insurtech		\$1,200	Oct-23	Burg <mark>i</mark> ss	Financial Vertical SaaS	MSCI	\$697
Nov-23	Alpheya	Banking Technology	DNY MELLON	\$300	Oct-23	worldpay	Payments	GTCR	\$12,700
Nov-23	Q4	Financial Vertical SaaS	A Sumeru	\$187	Oct-23	optimalblue	Property Technology	CONSTELLATION SOFTWARE INC.	\$700
Nov-23	payzer	Consumer Finance	wex	\$250	Sep-23	\Xi symfonia	Financial Vertical SaaS	AKKR	\$108
Nov-23	لا Adenza	Banking Technology	Nasdaq	\$10,500	Sep-23	BLACK KNIGHT	Property Technology	ICE	\$11,700
Nov-23	sinqia	Banking Technology	evertec	\$560	Sep-23	MACROBOND	Financial Vertical SaaS	FRANCISCO PARTNERS	\$764
Oct-23	\$ Satang	Crypto / Blockchain	KBank 🎯	\$103	Sep-23	FINASTRA	Banking Technology		\$6,938
Oct-23	EngageSmart	Payments	VISTA	\$4,000	Sep-23	•••pragma	Digital Banking	X Market Axess	\$128
Oct-23	investree	Digital Banking		\$231	Aug-23	Pay U	Payments	Rapyd	\$610



Fintech Private Financings Overview







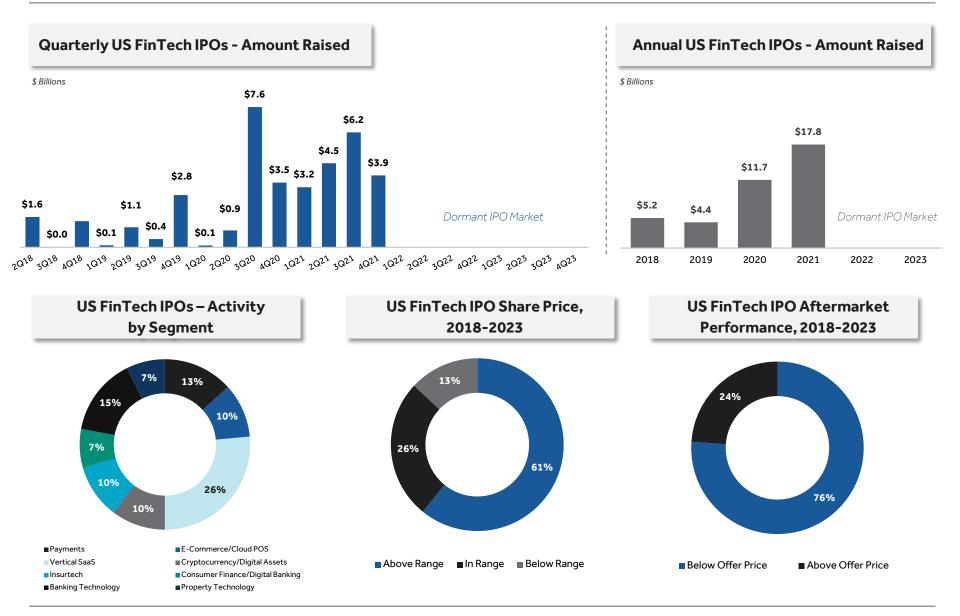


Largest Private Fintech Transactions: Investment Activity

Date	Firm	Segment	Size (\$M)	Valuation (\$M)	Investor(s)	Date	Firm	Segment	Size (\$M)	Valuation (\$M)	Investo
ec-23	() updraft	Consumer Finance	\$343	N/A	QUILAM CAPITAL	Sep-23	PAYJOY	Consumer Finance	\$360	\$650	Not Discl
)ec-23	⊀ kapital	Banking Technology	\$165	N/A	TRIBE CAPITAL	Aug-23	🔋 BitGo	Crypto / Blockchain	\$100	\$1,750	Not Discle
Dec-23	sumup°	Consumer Finance	\$307	\$8,600	6 SYREET	Aug-23	FINASTRA	Payments	\$6,938	N/A	V I S T
Dec-23	KOHO	Banking Technology	\$278	\$585	 Eldridge	Aug-23	Petal	Consumer Finance	\$275	N/A	VALA
Dec-23	S scalable	Financial Vertical SaaS	\$228	\$2,073	Deutsche Bank	Aug-23	Rapyd	Banking Technology	\$700	\$9,450	In Progre
Dec-23	ramp 🖌	Consumer Finance	\$339	\$5,839	SANDS CAPITAL	Aug-23	teylor	Consumer Finance	\$300	N/A	WBARCL
Dec-23	Generate Capital	Financial Vertical SaaS	\$1,063	N/A	J.P.Morgan	Jul-23	GRAVIC	Banking Technology	\$150	\$800	GENE ATLA
Nov-23	ŧabby	E-Commerce	\$200	\$1,500	TO COVANTARE	Apr-23	CLEAR STREET	Banking Technology	\$435	\$1,970	
Nov-23	🔕 QITECH	Banking Technology	\$198	\$2,500	GENERAL ATLANTIC	Mar-23	[•] етого [•]	Consumer Finance	\$250	\$3,500	SoftBank Visio
Sep-23	<u>Alpha</u> Sense	Financial Veritcal SaaS	\$150	\$2,500	■ bondCAPITAL	Mar-23	stripe	Payments	\$6,870	\$50,000	FOLN DERS FUNDERN GIC Saths Margement TEM



Fintech IPO Overview





Recent U.S. Fintech IPOs

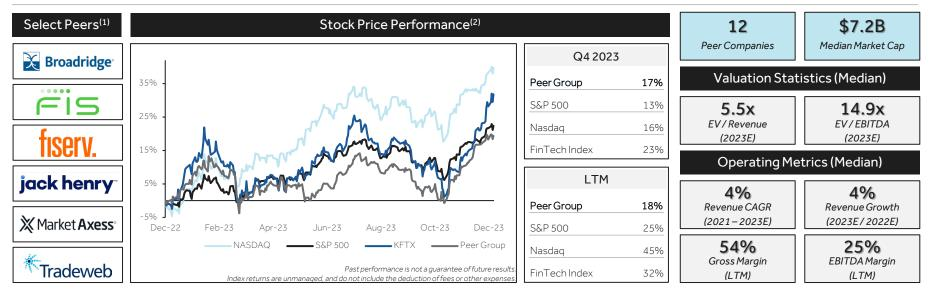
					Ma	arket Cap. at	Target Price	IPO Share	% Change from	% Change
IPO Date	Company	Segment	De	al Size (\$m)		IPO (\$m)	Range	Price	Offer Price	YTD
12/9/2021	nu	Banking Technology	\$	2,541.7	\$	47,607.71	10.00-11.00	Below Range	(7%)	134%
11/20/2021		Banking Technology	\$	36.8	\$	155.90	13.00-15.00	Below Range	36%	59%
11/17/2021	IrisEnergy	Cryptocurrency/Digital Assets	\$	231.5	\$	1,345.63	25.00-27.00	Above Range	(74%)	501%
11/10/2021	⊠ Ⅲ X Expensify	Vertical SaaS	\$	262.7	\$	2,765.30	23.00-25.00	Above Range	(91%)	(71%)
11/4/2021	N nerdwallet	Banking Technology	\$	130.5	\$	1,832.35	17.00-19.00	In Range	(18%)	53%
10/21/2021	enfusion	Banking Technology	\$	318.8	\$	1,269.16	15.00-17.00	In Range	(43%)	(12%)
10/20/2021		Cryptocurrency/Digital Assets	\$	127.1	\$	549.47	16.00-18.00	Above Range	(62%)	70%
9/24/2021		Vertical SaaS	\$	540.0	\$	4,490.17	14.00-16.00	Above Range	11%	8%
9/23/2021	🖏 Remitly	Payments	\$	523.0	\$	7,818.75	38.00-42.00	Above Range	(55%)	72%
9/22/2021	Ctoast	E-Commerce/Cloud POS	\$	869.6	\$	31,199.22	30.00-33.00	Above Range	(54%)	4%
7/29/2021	Robinhood 🖉	Consumer Finance/Digital Banking	\$	2,090.0	\$	29,098.21	38.00-42.00	In Range	(66%)	58%
7/29/2021	🚽 riskified	Vertical SaaS	\$	367.5	\$	4,098.26	18.00-20.00	Above Range	(78%)	2%
7/28/2021	meridianlink	Banking Technology	\$	343.2	\$	1,985.33	24.00-26.00	In Range	(5%)	76%
7/21/2021	Paycor	Vertical SaaS	\$	425.5	\$	4,462.44	18.00-21.00	Above Range	(6%)	(11%)
7/16/2021	B blend	Vertical SaaS	\$	360.0	\$	4,589.51	16.00-18.00	In Range	(86%)	67%
7/1/2021	Evercommerce	E-Commerce/Cloud POS	\$	325.0	\$	762.82	16.00-18.00	In Range	(35%)	47%
6/30/2021	Intapp	Vertical SaaS	\$	273.0	\$	1,645.76	25.00-28.00	In Range	46%	48%
6/9/2021	MARQETA	Payments	\$	1,227.3	\$	16,183.10	20.00-24.00	Above Range	(74%)	19%
6/3/2021	d·local	Payments	\$	617.6	\$	9,487.54	16.00-18.00	Above Range	(16%)	15%
			Mean \$	611.1	\$	9,018.2	-	-	(36%)	60%
			Median \$	360.0	\$	4,098.3	-	-	(43%)	48%





Banking Technology

Public Peer Group Performance



Recent Notable Transactions

20

LTM = Last Twelve Months, EBITDA = Earnings Before Interest, Tax, Depreciation, and Amortization, CAGR = Compound Annual Growth Rate

Announce Date	Target	Buyer / Investors	Transaction Type	Transaction Value (M)	Target Description
Nov-23	Alpheya	BNY MELLON	Capital Raise	\$300	Developer of AI-powered wealth tech platform for wealth and asset managers, private banks, and investment houses in the MENA
Nov-23	لا Adenza	Nasdaq	M&A	\$10,500	Developer of cloud-enabled front-to-back technology software intended for financial markets
Nov-23	รเกดุเล	evertec	M&A	\$560	It develops software and provides information technology products and services for the financial industry
Oct-23	BROADWAY	Bloomberg	M&A	\$450	Developer of financial trading software intended to build intelligent trading systems for leading financial institutions
Sep-23	FINASTRA	VISTA	Capital Raise	\$6,940	Developer of a payment infrastructure software designed for financial institutions with connectivity to marketplaces, partners and fintech

Source: S&P Capital IQ and PitchBook as of 12/29/23; Projections based off consensus analyst estimates Valuation Multiples exclude Revenue Multiples >75x, EBITDA Multiples >150x , and EBITDA Multiples < 0x

Only showing the largest six Market Caps. Full list of peers is included within the Appendix

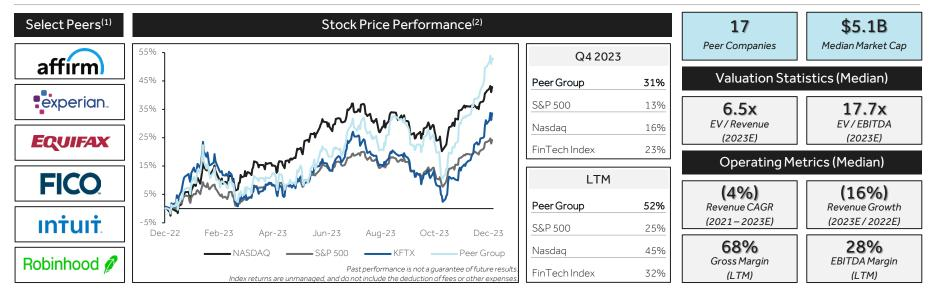
Peer Group Share Performance is Market Cap Weighted FinTech Index = KFTX

Nasdaq = stock market index that includes almost all stocks listed on the Nasdaq stock exchange, S&P 500 = stock market index tracking the stock performance of 500 of the largest companies listed on stock exchanges in the United States, KFTX = designed to track the performance of financial technology companies that are publicly traded in the U.S.



Consumer Finance / Digital Banking

Public Peer Group Performance



Recent Notable Transactions

21

Announce Date	Target	Buyer / Investors	Transaction Type	Transaction Value (M)	Target Description
Dec-23	() updraft	QUILAM	Capital Raise	\$343	Developer of a financial platform designed to help people pay off existing credit
Dec-23	sumup°	BainCapital 6 SIXTH TECH OPPORTUNITIES	Capital Raise	\$305	Provider of a mobile point-of-sale device intended to perform card transactions in the most simple, secure, and cost-effective way
Dec-23	ramp 🖌	SANDS CAPITAL STHRIVE CAPITAL	Capital Raise	\$340	Developer of a financial operations platform designed to help users spend less
Nov-23	payzer	Wex	M&A	\$250M	Developer of online payment application built to facilitate payments and enable credit for customers with instant on-the-spot approvals
Aug-23	teylor	BARCLAYS	Capital Raise	\$300	Developer of an online lending platform intended to digitize credit processes to the benefit of banks and medium-sized borrowers

Source: S&P Capital IQ and PitchBook as of 12/29/23; Projections based off consensus analyst estimates Valuation Multiples exclude Revenue Multiples >75x, EBITDA Multiples >150x , and EBITDA Multiples < 0x

Only showing the largest six Market Caps. Full list of peers is included within the Appendix

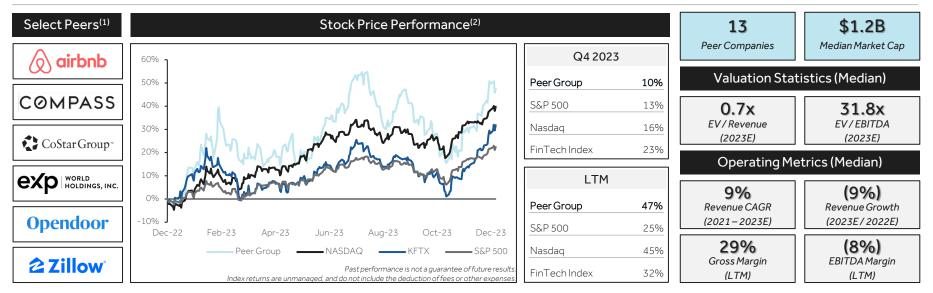
2. Peer Group Share Performance is Market Cap Weighted FinTech Index = KFTX

Nasdaq = stock market index that includes almost all stocks listed on the Nasdaq stock exchange, S&P 500 = stock market index tracking the stock performance of 500 of the largest companies listed on stock exchanges in the United States, KFTX = designed to track the performance of financial technology companies that are publicly traded in the U.S.



Property Technology

Public Peer Group Performance



Recent Notable Transactions

22

Announce Date	Target	Buyer / Investors	Transaction Type	Transaction Value (M)	Target Description
Dec-23	Veev	LENNAR	M&A	ND	Developer of housing systems designed to reinvent the way homes are built and experienced
July-23	🌜 optimalblue	CONSTRUZATION SOFTWARE	M&A		Operator of an online mortgage marketplace platform catering to investors, lenders and originators
Sep-23	BLACK KNIGHT	ICe	M&A	11,700	Provides software, data, and analytics solutions to the mortgage and consumer loan, real estate, and capital markets industry
Dec-22	MEWS	Goldman Sachs	Capital Raise		Developer of a property management platform designed to automate operations and democratize knowledge around the hotel technology
Sep-22	Guesty	NotDisclosed	Buyout	ND	Developer of a cloud-based property management software designed for short-term vacation rentals

Source: S&P Capital IQ and PitchBook as of 12/29/23; Projections based off consensus analyst estimates Valuation Multiples exclude Revenue Multiples >75x, EBITDA Multiples >150x , and EBITDA Multiples < 0x

Only showing the largest six Market Caps. Full list of peers is included within the Appendix

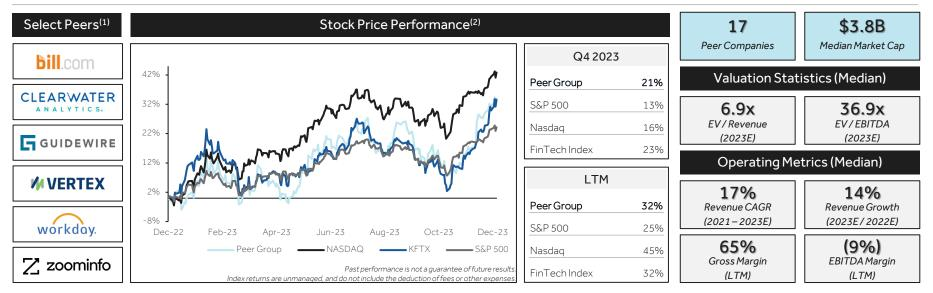
2. Peer Group Share Performance is Market Cap Weighted Fin Tech Index = KFTX

Nasdaq = stock market index that includes almost all stocks listed on the Nasdaq stock exchange, S&P 500 = stock market index tracking the stock performance of 500 of the largest companies listed on stock exchanges in the United States, KFTX = designed to track the performance of financial technology companies that are publicly traded in the U.S.



Financial Vertical SaaS

Public Peer Group Performance



Recent Notable Transactions

23

Announce Date	Target	Buyer / Investors	Transaction Type	Transaction Value (M)	Target Description
Nov-23	Q4	 Sumeru 	Buyout	\$190	Provider of a capital markets communication software platform
Oct-23	Burgiss	MSCI	M&A	\$185	Provider of portfolio management software and data analytics designed to streamline investments
Sep-23	\Xi symfonia	AKKR	Buyout	\$110	Developer of cloud business management software intended to serve micro, small and medium enterprises as well as large corporations
Sep-23	MACROBOND	FRANCISCO PARTINERS	Buyout	\$765	Provider of global market research and analytics services intended for financial institutions
Sep-23	<u>Al</u> phaSense	¶n bond CAPITAL	Capital Raise	\$150	Developer of web-based financial and company search engine designed to find critical information

Source: S&P Capital IQ and PitchBook as of 12/29/23; Projections based off consensus analyst estimates Valuation Multiples exclude Revenue Multiples >75x, EBITDA Multiples >150x , and EBITDA Multiples < 0x

Only showing the largest six Market Caps. Full list of peers is included within the Appendix

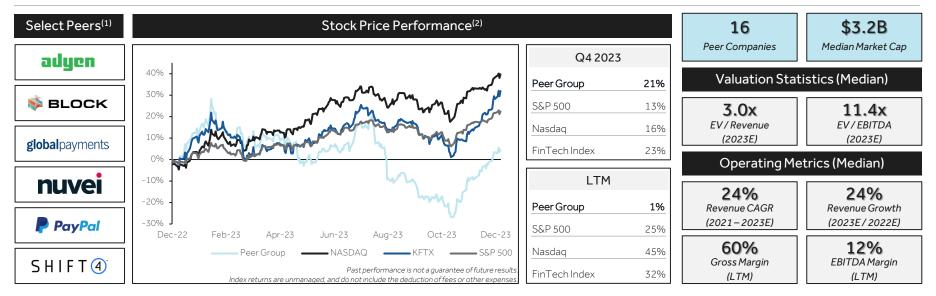
2. Peer Group Share Performance is Market Cap Weighted FinTech Index = KFTX

Nasdaq = stock market index that includes almost all stocks listed on the Nasdaq stock exchange, S&P 500 = stock market index tracking the stock performance of 500 of the largest companies listed on stock exchanges in the United States, KFTX = designed to track the performance of financial technology companies that are publicly traded in the U.S.



Payments

Public Peer Group Performance



Recent Notable Transactions

24

Announce Date	Target	Buyer / Investors	Transaction Type	Transaction Value (M)	Target Description
Dec-23	PAGERO		M&A	\$555	Provider a smart business network that connects buyers and sellers for automated, compliant, and secure exchange of business documents
Oct-23	EngageSmart	VISTA	Buyout	\$4,000	Provider of vertically tailored customer engagement software and integrated payments capabilities
Sep-23	worldpay	GTCR	Buyout	\$12,700	Provider of electronic payment and banking services intended to deliver a one-stop-shop payments solution to Omni commerce merchants
Aug-23	Pay U	Rapyd	M&A	\$610	Developer of a global payment platform intended to allow merchants to accept payments in any market
Mar-23	stripe	andreessen. horowitz	Capital Raise	\$6,870	Developer of an online financial infrastructure platform intended to accept payments and accelerate new business opportunities

Source: S&P Capital IQ and PitchBook as of 12/29/23; Projections based off consensus analyst estimates Valuation Multiples exclude Revenue Multiples > 75x, EBITDA Multiples > 150x , and EBITDA Multiples < 0x

Only showing the largest six Market Caps. Full list of peers is included within the Appendix

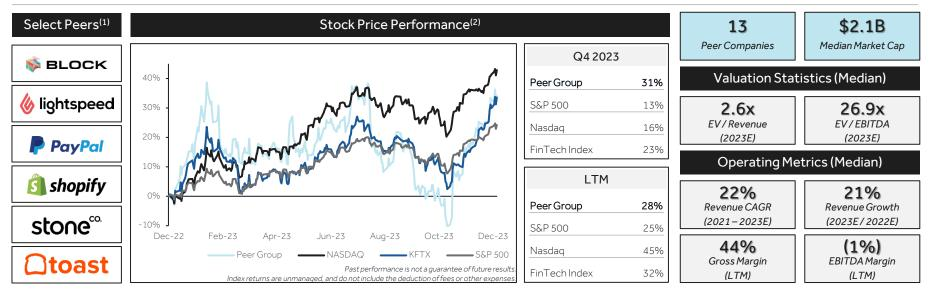
Peer Group Share Performance is Market Cap Weighted FinTech Index = KFTX

Nasdaq = stock market index that includes almost all stocks listed on the Nasdaq stock exchange, S&P 500 = stock market index tracking the stock performance of 500 of the largest companies listed on stock exchanges in the United States, KFTX = designed to track the performance of financial technology companies that are publicly traded in the U.S.



E-Commerce / Cloud POS

Public Peer Group Performance



Recent Notable Transactions

25

Announce Date	Target	Buyer / Investors	Transaction Type	Transaction Value (M)	Target Description
Nov-23	ŧabby	STV	Capital Raise	\$350M	Operator of a financial platform intended to provide customers a buy now pay later option
Jul-23	opismo	VISA	M&A	\$1,000	Developer of a cloud-based payment processing platform designed to impact people's lives positively all over the globe
May-23	× GK	FUĴĨTSU	M&A	\$460	Provider of standard software for the retail sector
Mar-23	Prizeout	RESEDA GROUP	Capital Raise	\$160	Operator of an ad-tech company intended to facilitate user acquisition in the space of digital gift card redemption
Oct-22	TCGPLAYER	ebay	M&A	\$295	Developer of technology platform intended to build the leading online marketplace for the collectibles industry

Source: S&P Capital IQ and PitchBook as of 12/29/23; Projections based off consensus analyst estimates Valuation Multiples exclude Revenue Multiples >75x, EBITDA Multiples >150x , and EBITDA Multiples < 0x

Only showing the largest six Market Caps. Full list of peers is included within the Appendix

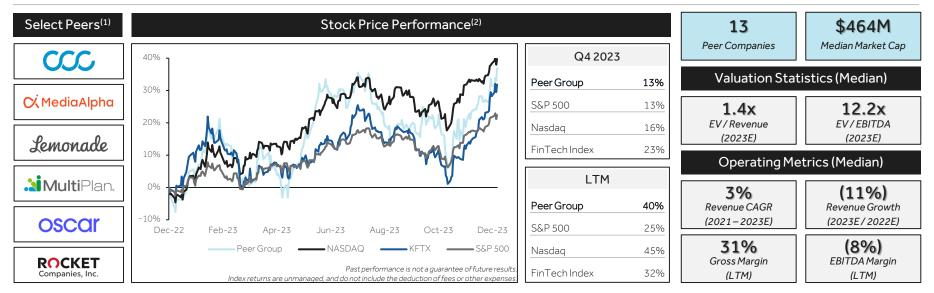
2. Peer Group Share Performance is Market Cap Weighted FinTech Index = KFTX

Nasdaq = stock market index that includes almost all stocks listed on the Nasdaq stock exchange, S&P 500 = stock market index tracking the stock performance of 500 of the largest companies listed on stock exchanges in the United States, KFTX = designed to track the performance of financial technology companies that are publicly traded in the U.S.



Insurance Technology

Public Peer Group Performance



Recent Notable Transactions

26

Announce Date	Target	Buyer / Investors	Transaction Type	Transaction Value (M)	Target Description
Nov-23	Avantax [®]		Buyout	\$1,200	Provider of integrated tax-focused wealth management services and software, assisting, tax professionals and financial professionals
June-23	ACCELERANT	BARINGS	Capital Raise	\$150	Developer of AI based point-of-sale insurance platform designed to build a tech-enabled ecosystem for protection and insurance
May-23	bolł tech	TOKIOMARINE	Capital Raise	\$196	Operator of a health insurance marketplace intended to improve healthcare benefits for employers and consumers
Apr-23	GRAVIC	GENERAL GENERAL ATLANTIC	Capital Raise	\$179M	Operator of a health insurance marketplace intended to improve healthcare benefits for employers and consumers
Dec-22		WARBURG PINCUS	M&A	350	Operator of a holding company focused on acquiring stakes in general insurance companies in Southeast Asia

Source: S&P Capital IQ and PitchBook as of 12/29/23; Projections based off consensus analyst estimates Valuation Multiples exclude Revenue Multiples >75x, EBITDA Multiples >150x , and EBITDA Multiples < 0x

1. Only showing the largest six Market Caps. Full list of peers is included within the Appendix

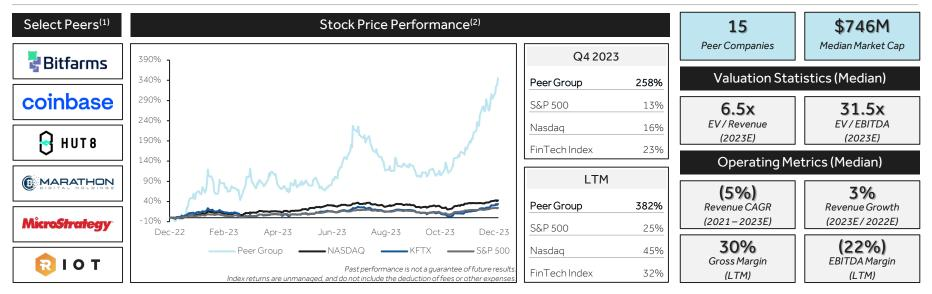
2. Peer Group Share Performance is Market Cap Weighted FinTech Index = KFTX

Nasdaq = stock market index that includes almost all stocks listed on the Nasdaq stock exchange, S&P 500 = stock market index tracking the stock performance of 500 of the largest companies listed on stock exchanges in the United States, KFTX = designed to track the performance of financial technology companies that are publicly traded in the U.S.



Digital Assets / Crypto Mining

Public Peer Group Performance



Recent Notable Transactions

27

Announce Date	Target	Buyer / Investors	Transaction Type	Transaction Value (M)	Target Description
Jan-24	HASH EY		Capital Raise	\$100	Operator of a digital asset exchange intended to offer new investment opportunities and solutions to financial institutions
Oct-23	\$ Satang	KBank 🎯	M&A	\$103	Developer of a cryptocurrency trading platform designed to facilitate the quick exchange of multiple cryptocurrencies
Aug-23	🔋 BitGo	Not Disclosed	Capital Raise	\$100	Operator of digital asset management software intended to make digital currencies usable for business in a regulated economy
May-23	metaco	• \$ ripple	M&A	\$250	Developer of orchestration platform designed for institutions to issue, secure, manage, and trade digital assets
Apr-23	VWBER	CAPITAL Coinbase Ventures	Capital Raise	\$300	Developer of a digital currency exchange platform designed to empower everyone to build wealth by simplifying access to Bitcoin

Source: S&P Capital IQ and PitchBook as of 12/29/23; Projections based off consensus analyst estimates Valuation Multiples exclude Revenue Multiples >75x, EBITDA Multiples >150x , and EBITDA Multiples < 0x

1. Only showing the largest six Market Caps. Full list of peers is included within the Appendix

2. Peer Group Share Performance is Market Cap Weighted FinTech Index = KFTX

Nasdaq = stock market index that includes almost all stocks listed on the Nasdaq stock exchange, S&P 500 = stock market index tracking the stock performance of 500 of the largest companies listed on stock exchanges in the United States, KFTX = designed to track the performance of financial technology companies that are publicly traded in the U.S.



Driven by your success.

Public Peer Group Lists

Peer Group	Companies
Banking Technology	Fiserv, Fidelity National Information Services, Broadridge Financial Solutions, Tradeweb Markets, Jack Henry & Associates, MarketAxess Holdings, Envestnet, ACI Worldwide, AssetMark Financial Holdings, MeridianLink, UWM Holdings, Propel Holdings
Consumer Finance / Digital Banking	Intuit, Experian, Equifax, Fair Isaac Corporation, TransUnion, Robinhood Markets, Dun & Bradstreet, Lufax Holdings, SoFi Technologies, Affirm, Enova International, Upstart Holdings, LendingClub, Green Dot, NerdWallet, MoneyLion, Mogo
Financial Vertical SaaS	Workday, ZoomInfo Technologies, Bill.com Holdings, Guidewire Software, BlackLine, Clearwater Analytics Holdings, nCino, EngageSmart, Vertex, Intapp, Q2 Holdings, Alkami Technology, Open Lending, Zuora, Riskified, Expensify, Blend Labs
Property Technology	Airbnb, CoStar Group, Zillow Group, eXp World Holdings, Compass, Opendoor Technologies, Redfin, Vacasa, Sonder Holdings, Porch Group, Doma Holdings, Offerpad Solutions, Inspirato
Payments	PayPal Holdings,Adyen, Block, Global Payments, Nuvei, Marqeta, Shift4 Payments, Flywire, Remitly Global, Payoneer Global, Paymentus Holdings, Paysafe, Repay Holdings, i3 Verticals, EML Payments, Payfare
Insurance Technology	CCC Intelligent Solutions Holdings, Lemonade, Rocket Companies, MultiPlan, Oscar Health, EverQuote, Clover Health Investments, MediaAlpha, System1, Hippo Holdings, LendingTree, SelectQuote, Root
E-Commerce/Cloud POS	PayPal Holdings, Shopify, Block, Toast, StoneCo, Lightspeed Commerce, Agilysys, EverCommerce, Olo, PAR Technology, BigCommerce Holdings, Cardlytics, POSaBIT Systems
Digital Assets / Crypto Mining	Coinbase Global, MicroStrategy, Riot Blockchain, Marathon Digital Holdings, Canaan, Galaxy Digital Holdings, Applied Digital, Hut 8 Mining, HIVE Blockchain Technologies, TeraWulf, Bakkt Holdings, Bitfarms, Iris Energy, Bit Digital, Argo Blockchain

28



Disclaimer

This material is provided for information purposes only and is intended for distribution in those jurisdictions where subsidiaries of Canaccord Genuity Group Inc. (together, "Canaccord Genuity") are registered as advisors or dealers in securities. Any distribution or dissemination of this material in any other jurisdiction is strictly prohibited. The information does not constitute an offer or solicitation in any jurisdiction in which such an offer or solicitation is not authorized, or to any person to whom it is unlawful to make such an offer or solicitation. This is not, and under no circumstances should be construed as, a solicitation to act as a securities broker or dealer in any jurisdiction by any person or company that is not legally permitted to carry on the business of a securities broker or dealer in that jurisdiction. This material is prepared for general circulation to clients and does not have regard to the investment objectives, financial situation or particular needs to any person. Clients should obtain advice based on their own individual circumstances before making an investment decision. Any client wishing to effect any transactions should do so through a Canaccord Genuity qualified salesperson in their jurisdiction of residence.

The information contained herein has been compiled by Canaccord Genuity from sources believed to be reliable, but no representation or warranty, express or implied, is made by Canaccord Genuity or any other person to its fairness, accuracy, completeness or correctness. To the fullest extent permitted by law, neither Canaccord Genuity nor any other person accepts any liability whatsoever for any direct or consequential loss arising from any use of the information contained herein.

All material presented in this document, unless specifically indicated otherwise, is under trademark and copyright to Canaccord Genuity. None of the material, or its content, or any copy of it, may be altered in any way, or transmitted to or distributed to any other party, without the prior express written permission of Canaccord Genuity.

Copyright © Canaccord Genuity Corp. 2024. – Member CIRO/Canadian Investor Protection Fund

Copyright © Canaccord Genuity Limited 2024. – Member of the London Stock Exchange, authorized and regulated by the Financial Conduct Authority.

Copyright © Canaccord Genuity LLC 2024. – Member FINRA/SIPC

Copyright © Canaccord Genuity (Australia) Limited 2024. – Authorized and regulated by ASIC.

CAUTIONARY STATEMENT REGARDING FORWARD-LOOKING INFORMATION

This document may contain certain "forward-looking information" (as defined under applicable securities laws). These statements relate to future events or future performance and include management's expectations, beliefs, plans, estimates, intentions, and similar statements concerning anticipated future events, results, circumstances, performance or expectations that are not historical facts, business and economic conditions and Canaccord Genuity Group LLC's (the "Company") growth, results of operations, market position, ability to compete and future financial or operating performance of the Company, performance and business prospects and opportunities. Such forward-looking information reflects management's current beliefs and is based on information currently available to management. In some cases, forward-looking information can be identified by terminology such as "may", "will", "should", "expect", "plan", "anticipate", "believe", "estimate", "predict", "potential", "continue", "target", "intend", "could" or the negative of these terms or other comparable terminology. By its very nature, forward-looking information involves inherent risks and uncertainties, both general and specific, and a number of factors could cause actual events or results to differ materially from the results discussed in the forward-looking statement. These factors include, but are not limited to, market and general economic conditions, the nature of the financial services industry, the risks and uncertainties discussed from time to time in the Company's interim and annual consolidated financial statements and its Annual Information Form filed on www.sedar.com. Readers are cautioned that the preceding list of material factors or assumptions is not exhaustive. Except as may be required by applicable law, the Company does not undertake, and specifically disclaims, any obligation to update or revise any forward-looking information, whether as a result of new information, future developments or otherwise.

